

#### STATEWIDE IMPACT 2017-2019

Helping Missourians make confident business decisions with personalized assistance

FY2017 - FY2019 SBDC Counseling & Training

Clients by County - All Districts

### **\$234** MILLION



Increase in sales

\$349 **MILLION** 



Capital funding approved

29,900+

Jobs

supported



23,700+ Received counseling &/or training

8% Veteran


**19**%

**Minority** owned

Women owned

**19**%

**Businesses started** 



owned

U.S. Small Business Administration

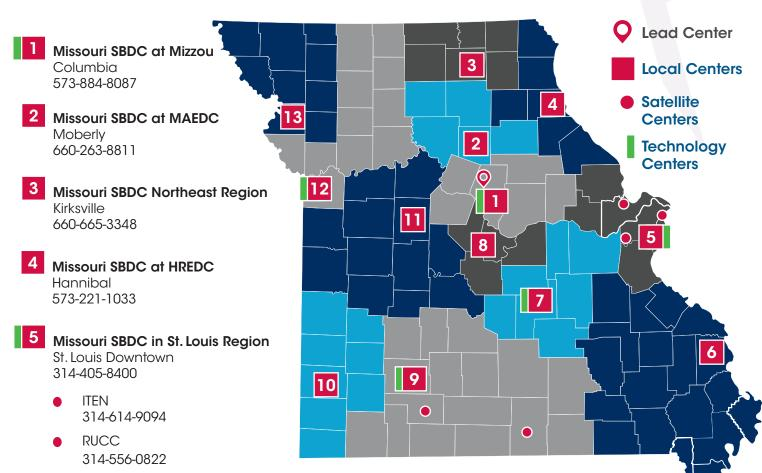
The Missouri SBDC is funded in part through a Cooperative Agreement with the SBA and is a University of Missouri Extension partner.







MAKE CONFIDENT BUSINESS DECISIONS WITH PERSONALIZED ASSISTANCE



636-229-5276

St. Louis Partnership 314-615-7663

St. Charles EDC

- St. Louis Small Business Empowerment Center 314-241-1697
- 6 Missouri SBDC at SEMO Cape Girardeau 573-651-2929
- Missouri SBDC at S&T Rolla 573-341-4690
  - Lead Center Columbia 573-884-1555

- 8 Missouri SBDC at LU Jefferson City 573-681-5031
- 9 Missouri SBDC at MSU Springfield 417-837-2617
  - Ozark417-546-4431
  - West Plains 417-255-7966
- Missouri SBDC at MSSU
  Joplin
  417-625-3128

MissouriSBDC.org

- Missouri SBDC at SFCC Sedalia 660-530-5822
- Missouri SBDC at UMKC Kansas City 816-235-6063
- Missouri SBDC at NWMSU St. Joseph 816-364-4105



The Missouri SBDC is funded in part through a Cooperative Agreement with the U.S. Small Business Administration.



#### HELPING MISSOURIANS MAKE CONFIDENT BUSINESS DECISIONS WITH PERSONALIZED ASSISTANCE

Visit us at **missourisbdc.org** to find a location near you and to sign-up for services

STRENGTHEN
OPERATIONS FOR
GROWTH





SUCCEED IN AGRICULTURE AND PRODUCTION

APPLY FOR
RESEARCH
GRANTS,
COMMERCIALIZE
TECHNOLOGY





DEVELOP AN IDEA, START A BUSINESS, & PREPARE A PLAN

EXPAND BUSINESS TO INTERNATIONAL MARKETS









#### DISTRICT ONE IMPACT 2017-2019

\$49 MILLION



Increase in sales

\$93 MILLION




Capital funding approved



4,280
Jobs
supported



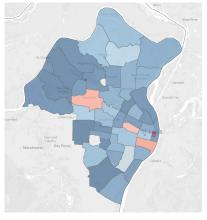


FY2017 - FY2019 SBDC Counseling & Training Clients by Zip Code - District 1

AREA
PARTNERS













CLIENTS



3,100+
Received counseling &/or training

**5**%

Veteran owned **59**%

Minority owned

**22%**Women

owned

POWERED BY



U.S. Small Business

Administration

The Missouri SBDC is funded in part through a Cooperative Agreement with the SBA and is a University of Missouri Extension partner.





# DISTRICT TWO IMPACT 2017-2019

## \$6.15 MILLION



Increase in sales

\$7.9 MILLION




Capital funding approved



2,670+
Jobs
supported



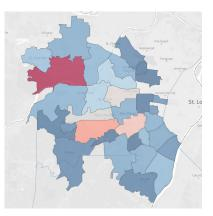


FY2017 - FY2019 SBDC Counseling & Training Clients by Zip Code - District 2

## AREA PARTNERS













# CLIENTS



2,470
Received counseling &/or training

**7**%

Veteran owned

16%

Minority owned

17% Women owned

#### **POWERED BY**



U.S. Small Business Administration The Missouri SBDC is funded in part through a Cooperative Agreement with the SBA and is a University of Missouri Extension partner.





# DISTRICT THREE IMPACT 2017-2019

### \$21 MILLION



Increase in sales

\$21.6 MILLION




Capital funding approved

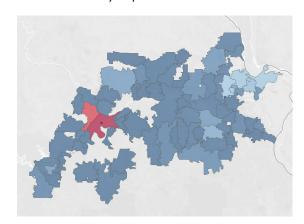


3,210+
Job
supported





FY2017 - FY2019 SBDC Counseling & Training Clients by Zip Code - District 3



**AREA PARTNERS** 









CLIENTS



2,820+
Received counseling &/or training

9%

Veteran owned 16%

Minority owned

15% Women

owned

POWERED BY



U.S. Small Business Administration The Missouri SBDC is funded in part through a Cooperative Agreement with the SBA and is a University of Missouri Extension partner.





# DISTRICT FOUR IMPACT 2017-2019

\$3.8 MILLION



Increase in sales

\$29.5 MILLION




Capital funding approved

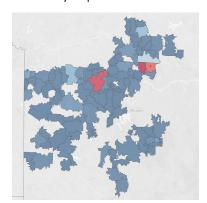


2,730+
Jobs
supported





FY2017 - FY2019 SBDC Counseling & Training Clients by Zip Code - District 4



#### **AREA PARTNERS**











CLIENTS



4,925+
Received counseling &/or training

**11%** 

Veteran owned **15%** 

Minority owned

18% Women

owned

POWERED BY



U.S. Small Business

Administration

The Missouri SBDC is funded in part through a Cooperative Agreement with the SBA and is a University of Missouri Extension partner.





# DISTRICT FIVE IMPACT 2017-2019

**\$23.2** MILLION



Increase in sales

\$57.6 MILLION




Capital funding approved

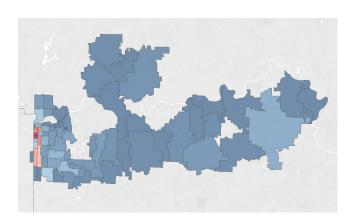


2,910+
Jobs
supported





FY2017 - FY2019 SBDC Counseling & Training Clients by Zip Code - District 5



**AREA PARTNERS** 





CLIENTS



5,370+
Received counseling &/or training

**5**%

Veteran owned

**28**%

Minority owned

21% Women owned

POWERED BY



U.S. Small Business

Administration

through a Cooperative Agreement with the SBA and is a University of Missouri Extension partner.

The Missouri SBDC is funded in part





# DISTRICT SIX IMPACT 2017-2019

\$32 MILLION



Increase in sales

\$24.4 MILLION




Capital funding approved

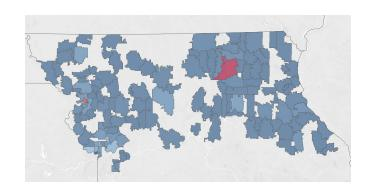


3,750+
Jobs
supported





FY2017 - FY2019 SBDC Counseling & Training Clients by Zip Code - District 6



**AREA PARTNERS** 







CLIENTS



5,630+
Received counseling &/or training

9%

Veteran owned 10%

Minority owned

20%

Women owned

POWERED BY



U.S. Small Business Administration The Missouri SBDC is funded in part through a Cooperative Agreement with the SBA and is a University of Missouri Extension partner.





# DISTRICT SEVEN IMPACT 2017-2019

**\$44.3** MILLION



Increase in sales

\$55.3 MILLION




Capital funding approved



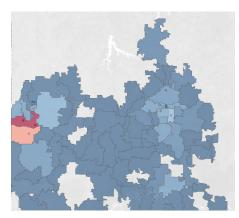
4,760+

Jobs
supported





FY2017 - FY2019 SBDC Counseling & Training Clients by Zip Code - District 7



**AREA PARTNERS** 



MISSOURI SOUTHERN STATE UNIVERSITY

CLIENTS



4,295+
Received counseling &/or training

9% Veteran 8% Minority

owned

18% Women

POWERED BY

owned



U.S. Small Business

Administration

The Missouri SBDC is funded in part through a Cooperative Agreement with the SBA and is a University of Missouri Extension partner.





# DISTRICT EIGHT IMPACT 2017-2019

### \$34 MILLION



Increase in sales

\$32.2 **MILLION** 




Capital funding approved

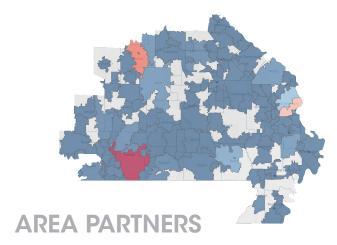


2,980+ Jobs supported





FY2017 - FY2019 SBDC Counseling & Training Clients by Zip Code - District 8











4.875+Received counseling &/or training

11%

Veteran owned

10%

**Minority** owned

20% Women owned

**POWERED BY** 



U.S. Small Business

Administration

The Missouri SBDC is funded in part through a Cooperative Agreement with the SBA and is a University of Missouri Extension partner.





## HOW MUCH WILL A CYBER ATTACK COST YOU & YOUR BUSINESS?

Cyber attacks against small businesses are more frequent and devastating to our communities than large business cyber attacks!

The Missouri SBDC provides a website dedicated to helping you assess your vulnerability and resources to take steps to protect your business.

- Step 1: Visit smallbusinessbigthreat.com/missouri
- Step 2: Take the Cyber Security 101 assessment
- Step 3: Review results and discuss next steps with an SBDC business specialist. Find a center near you at **missourisbdc.org**

Assess YOUR risk at smallbusinessbigthreat.com/missouri







### LEADERSHIP TEAM



Greg Tucker State Director tuckergd@missouri.edu 573-884-1555







Jill Meyer Director of Innovation meyerjz@umkc.edu 816-235-6072

Travin Shelton Director of Business Growth Services sheltontt@missouri.edu 573-882-7441





David Steffes Director of Agricultural Business Services steffesd@missouri.edu 573-884-1555

Leslie Fischer Director of International Trade leslie.fischer@missouri.edu 573-884-1555





Impact, Evaluation & Process Management adamsmic@missouri.edu 573-884-1555

Mike Adams

Chris Thompson Director of Program Development thompsoncv@missouri.edu





Yvetta Hamilton Business Support Specialist hamiltony@missouri.edu 573-884-1555







# CONNECT 'MO' WITH US

@MISSOURISBDC








### missourisbdc.org



The Missouri SBDC is funded in part through a Cooperative Agreement with the SBA and is a University of Missouri Extension partner.





#### MISSOURI BUSINESS DEVELOPMENT PROGRAM RETURN ON INVESTMENT

FY17 - FY19

**INVESTMENTS** 

**RESULTS** 

\$354 MILLION
CAPITAL FUNDING RECEIVED BY CLIENTS

**\$1.06 BILLION** 

PROCUREMENT AWARDS TO CLIENTS

**\$1.34 BILLION** 

INCREASE IN SALES

76,804

38,693

CLIENTS COUNSELED/TRAINED

\$3.7 MILLION STATE INVESTMENTS

\$13 MILLION

FEDERAL FUNDING

\$6.2 MILLION

LOCAL SUPPORT

\$1 OF FUNDING = \$120 OF IMPACT FOR MISSOURI \$299 OF FUNDING = 1 SMALL BUSINESS JOB SUPPORTED









#### PARTNERS ACROSS THE STATE

University of Missouri Extension | City of Kirksville | IT Entrepreneur Network (ITEN) | Lincoln University Hannibal Regional Economic Development Council | Missouri Chamber of Commerce and Industry | Missouri Southern State University Missouri State University | Missouri State University, West Plains | Missouri University of Science and Technology | Northwest Missouri State University Regional Union Construction Center | Southeast Missouri State University | State Fair Community College St. Louis Economic Development Partnership | Economic Development Center of St. Charles County St. Louis Small Business Empowerment Center | University of Missouri, Kansas City | Urban League of Metropolitan St. Louis, Inc.